



#### **Infoprint Server for iSeries V5**

Printing Systems

The output of e-business

**Glenn Rose IBM Printing Systems Division** Michigan Infoprint Serve Age Ose@us.ibm.com 1



### Enabling "e-output"

- E-business is changing the face of business communications
  - Traditional information methodology has been "print and distribute"
  - Networks, Internet, and electronic documents are transforming this methodology
  - Electronic documents mean:
    - Tie to pre-printed form is broken
    - Flexibility in content
    - Flexibility in delivery
  - Networks and Internet drives e-business process re-engineering
    - Printing, if required, must take place later in the flow
    - Electronic documents and reports can flow as the process requires
  - The output of e-business "E-output"
    - Ability to create fully electronic pages of information and deliver them to the desired destination in the desired format

Printing Systems

business



#### **Infoprint Server for iSeries**

#### Focus of Infoprint Server

- Electronic Distribution of output
- iSeries management of network print

#### iSeries support for PDF

- Transform services for any iSeries standard output (AFP, IPDS, SCS, even OV/400)
- PDF output to e-mail, IFS, or PDF printer
- High-function PDF Server
- Segmentation "Electronic Burst and Bind"

#### Integrated e-mail of output

- PDF output can be automatically e-mailed
- Multiple e-mails based on segmentation
- Exits for customization

#### Michigan Infoprint Server.PRZ

#### iSeries as a network print server

- PCL, Postscript, and PDF to AFP
- Postscript and PDF transform is IBM-Adobe full-function Level 3

#### Portable, web-ready AFP

- Add external resources to AFP data for portability and browser view
- Add indexing for navigation and report segmentation

#### Image transforms

- GIF, TIFF, and JPEG transforms to IOCA
- Windows-based



## **Using Infoprint Server**

- Learning by example
  - Scenarios illustrating a business needs
  - How Infoprint Server can help
  - How it works
  - What you need to do to make it happen



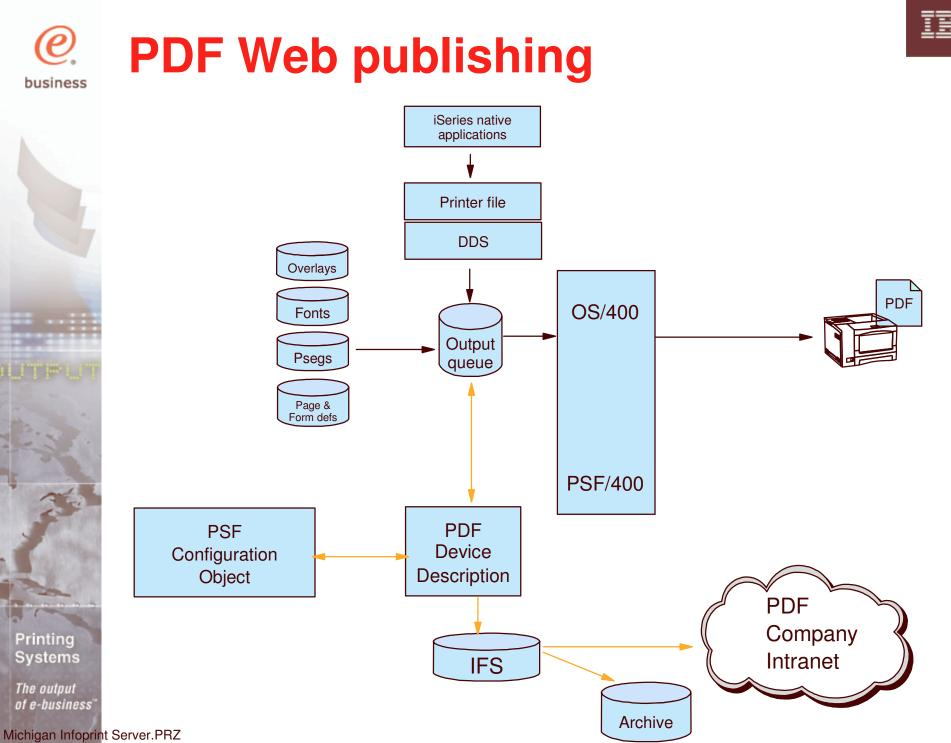
business

The output of e-business



#### Publish to the Web - solution

- 1. An OS/400 application creates the data and puts it on the spool.
- 2. Use the IPDS to PDF conversion function to store the data in the iSeries IFS.
- 3. Access the data from a web application or using Client Access.



6



## **PDF subsystem setup**

- Device Description:
  - Virtual \*IPDS/AFP printer on \*LAN
  - Loopback address (127.0.0.1)
  - Unique Port number
  - USRDFNOBJ Points to PSF Configuration object
- PSF Configuration object
  - Select PDFGEN(\*MAIL/\*STMF/\*SPLF)
  - Single or Multiple
  - Destination: Outq, IFS directory, or e-mail
  - E-mail mapping program
  - Default SENDER
  - Data queue
  - PDF device type (Recommend: \*IP40300)
  - Paper size
  - Include PDF fonts Y/N

Michigan Infoprint Server.PRZ

Printing Systems

The output of e-business

business



#### *e* business

## Using iSeries Navigator to create a PSF Config. Object

The same object can be build using the CRTPSFCFG or CHGPSFCFG commands. 🕻 Configure Demopdf - Torisc9b - 🗆 X General Resources Sharing Recovery PDF Transform Advanced Generate PDF: C Store as printer output Store as stream file Send as electronic mail Generate multiple PDF files Device emulation type: IP40300 Paper size: Drawer 1: A4 A4 Drawer 2: Pdfdtag Data queue: Library: Mira Browse Stream file directory: reports OK Cancel Help

Printing Systems



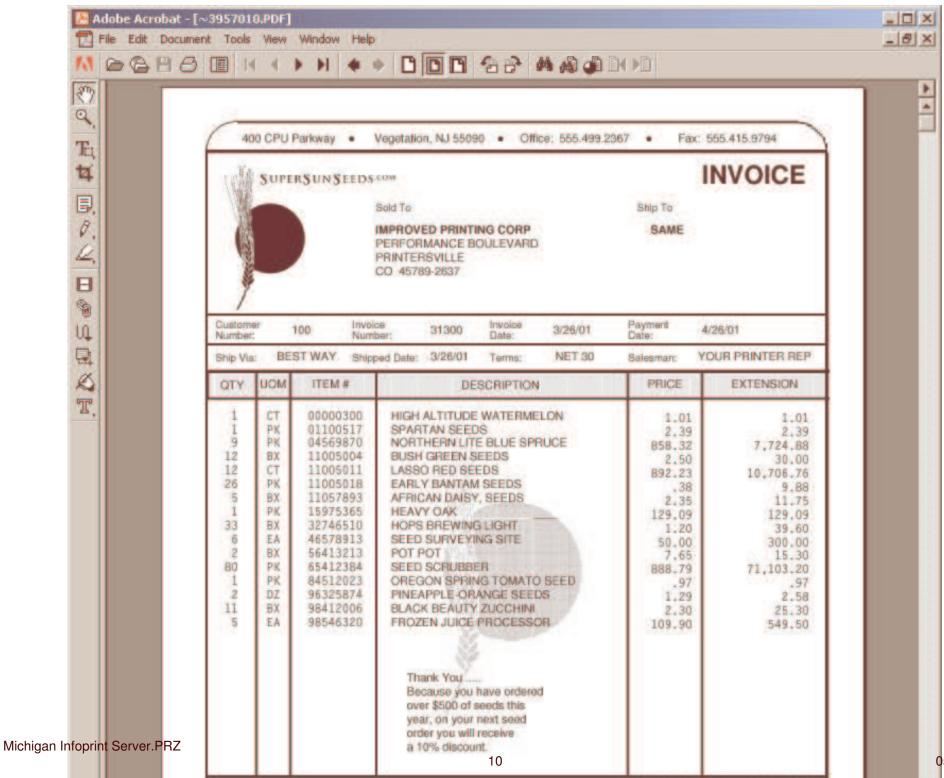
## **PDF Output**



- Re-engineering of output distribution
- Soft copy repositories for "demand pull" information dissemination
- Printing directly to PDF-capable printers
- Integrate with custom e-mail applications
- PDF files in ASCII, full text format
  - Full text output
    - SBCS raster and outline fonts
    - DBCS raster fonts
- Output PDF to:
  - Dynamic e-mail
  - Integrated File System
  - Output queue

Printing Systems

business





## **Target Directory and File Name**

business

If you specify a Root File System directory name, the file will be stored as:

/PDF-directory-name/job-name/job-user-name+
/job-number\_file-number\_spooled-file-name\_date\_sequence-number.PDF

In this example the target was specified as '/reports'

I:\reports\QPADEV0008\SIMON				
File Edit View Favorites Tools Help				
+Back 🛐 QSearch 🔁 Folders 🧭	階階×の 圏・街			
Address I: reports QPADEV000B(SIMON				• 26
Folders ×		Name 🕗	Size	Туре
ODLS     QFleSvr.400     ODLS     QFleSvr.400     ODLS     QIBM     QIBM     ODLS     QIBM     QIBM     ODLS     QIBM     QI	SIMON  This folder is Online.  Select an item to view its description.  See also: My Documents My Network Places My Computer	C26815_000001_QSYSPRT_11062001_000001.PD	- 55 KB	Adobe Acrobat Co
Michigan Informit Server PBZ		4		
Michigan Infoprint Server.PRZ 1 object(s) (Disk free space: 79.6 68)	1	1	54.7 KB 🕥 Inter	oet 05/15/03



## **Target Directory and File Name**

business

If you specify a directory name in the QDLS System, the file will be stored as:

/QDLS/folder-name/job-name/job-number/job-user-name/file-number+
/spooled-file-name/date/sequence-number.PDF

In this example the target was specified as '/QDLS/EMAILS'

ØAS/400 Operations Navigator				- 🗆 X
File Edit View Options Help				
				15 minutes old
Environment: My AS/400 Connections	Bida:51.penn.bouider.ibm.com 11092	001 Filter: *.*		
El 🗐 Bidas51.pern.boulder.bm.com	Name	Size	Туре	Modified
Basic Operations Network File Systems File Systems Root Root PS QOpenSys PATS PATS PATS PATS PATS PATS PATS PATS	B 000001.PDF	117K3	Adobe Acrobet Document	09/11/2001 10:13
chigan Infoprint Server.PRZ	12			05/15/03



## More on Target Stream Files

- If you select "Generate multiple PDF files" the separate files will have sequence number 00001.PDF, 00002.PDF etc.
- File(s) will be generated as owned by the spooled file owner with public authority of \*EXCLUDE
- Any directories that do not already exist are created by the PDF subsystem, are owned by QSPLJOB, and have a public authority of \*RX



business

The output of e-business





#### iSeries Access for WEB PDF support

#### • Use 5722-XH2

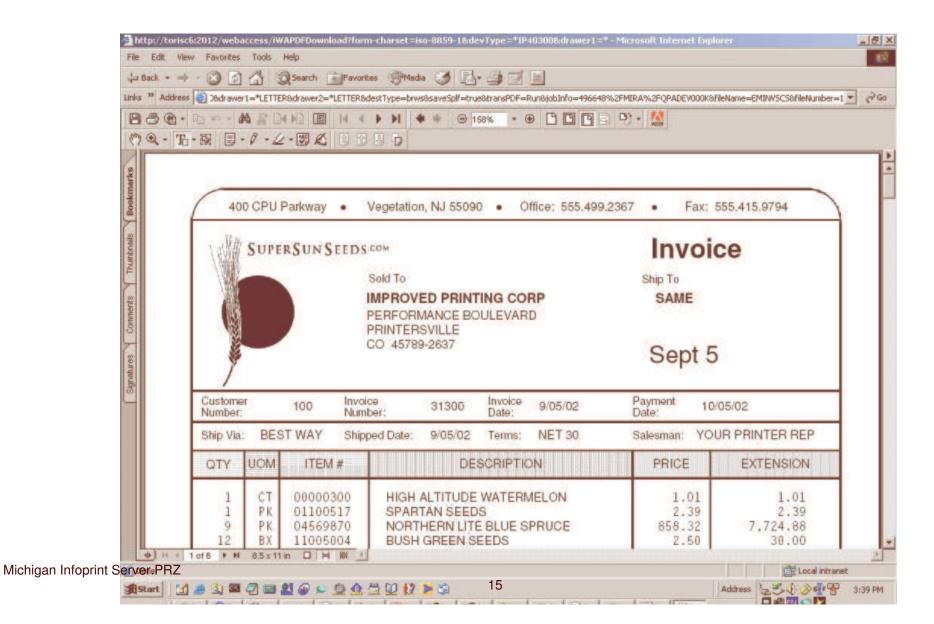
business

File Edit View Favo	rites Tools Help							
🛏 Back 🔹 🛶 🔹 🧭	Search Search	h Favorites	PMedia 🎯 🛃•	🧿 🖬 🔹				
inks 🤲 Address 🙋 http	://torisc6:2012/webacce	ess/iWASpool						- 20
IBM. 🔞	iSeries A	Access fo	r Web					
	mira							
📮 <u>My Folder</u>	Printer C	output for	mira					
<u>My Home Page</u>	11111	and the second						
Print	4  4 [1] ≻							
Printer output Printers Internet printers	File Name	User Data	Creation Date/Time	Pages Per Copy	Copies	Status	Action	Preview
Printer shares Output queues	PM1024		8/20/02 2:46 PM	18	1	Ready	Hold Print Next Delete PDF	
Messages	PRTF1024	PRT1024	8/20/02 5:15 PM	1	1	Ready	Hold Print Next Delete PDF	
Jobs	PRTF1024		8/20/02 7:10 PM	4	1	Ready	Hold Print Next Delete PDF	GIF TIFF PCL AFP Vie
5250	EMINVSCS	EMINVSCS	9/5/02 8:09 AM	6	1	Ready	Hold Print Next Delete PDF	
Database	QPDSPJOB		9/9/02 10:01 PM	7	1	Ready	Hold Print Next Delete PDF	GIF TIFF PCL AFP Vie
Files	QSYSPRT		9/9/02 10:30 PM	1			Hold Print Next Delete PDF	GIF TIFF PCL AFP Vie
Command	r.PRZAVSPLFC45		9/9/02 10:44 PM	5		COLUMN TO A COLUMN	Hold Print Next Delete PDF	GIF TIFF PCL AFP Vie



#### **iSeries Access for WEB - view PDF**

business

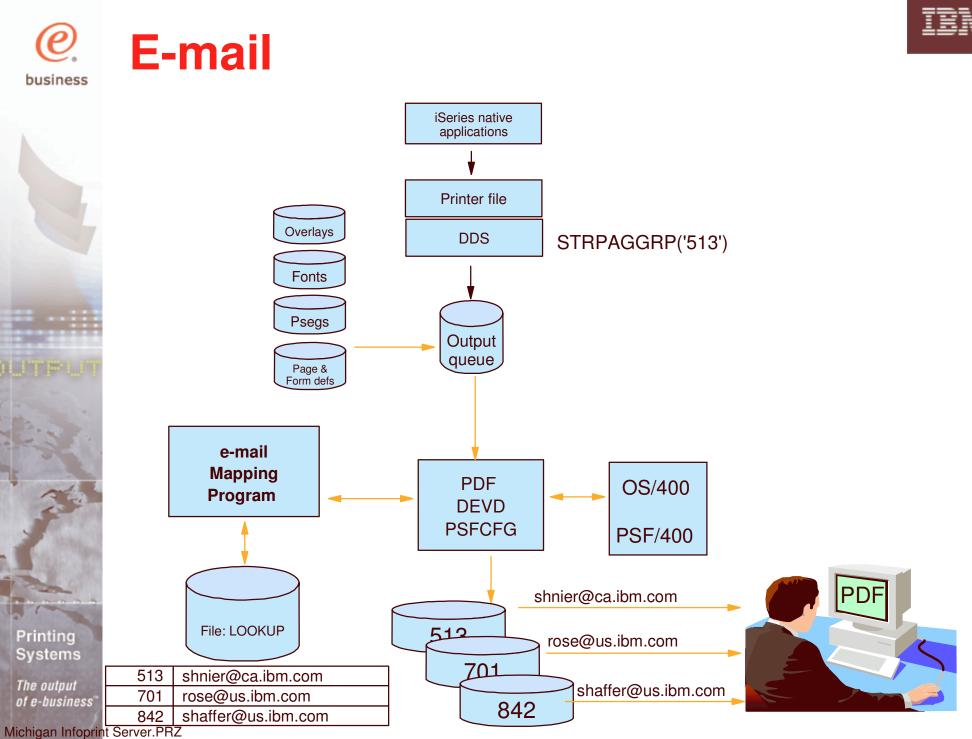




#### **Electronic Report Distribution - solution**

- Use DDS keywords to insert Group tags in \*AFPDS spooled file.
- 2. Original spooled file converted to multiple PDF files
- 3. User exit program converts department name to e-mail address.
- 4. Each PDF file sent to appropriate regional office as e-mail attachment
  - V5R1 uses SNDDST
  - V5R2 you can use SNDDST or any SMTP server.

(Other methods of segmenting and addressing the file will be discussed later.)





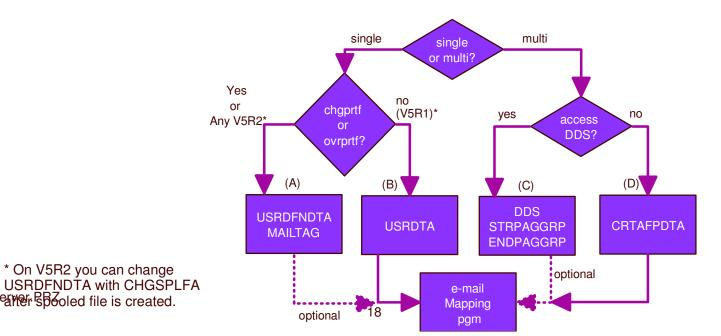


#### E-mail address

- Different ways to set e-mail address:
- Depends on single vs. multiple & application
  - Single distribution:
    - USRDFNDTA('MAILTAG(mshnier@ca.ibm.com)')
    - USRDTA('Dept842')
  - Multiple distribution:

\* On V5R2 you can change

- group records to define separation points and e-mail tag
  - DDS use STRPAGGRP/ENDPAGGRP keyword
  - CRTAFPDTA to insert index records



Printing Systems

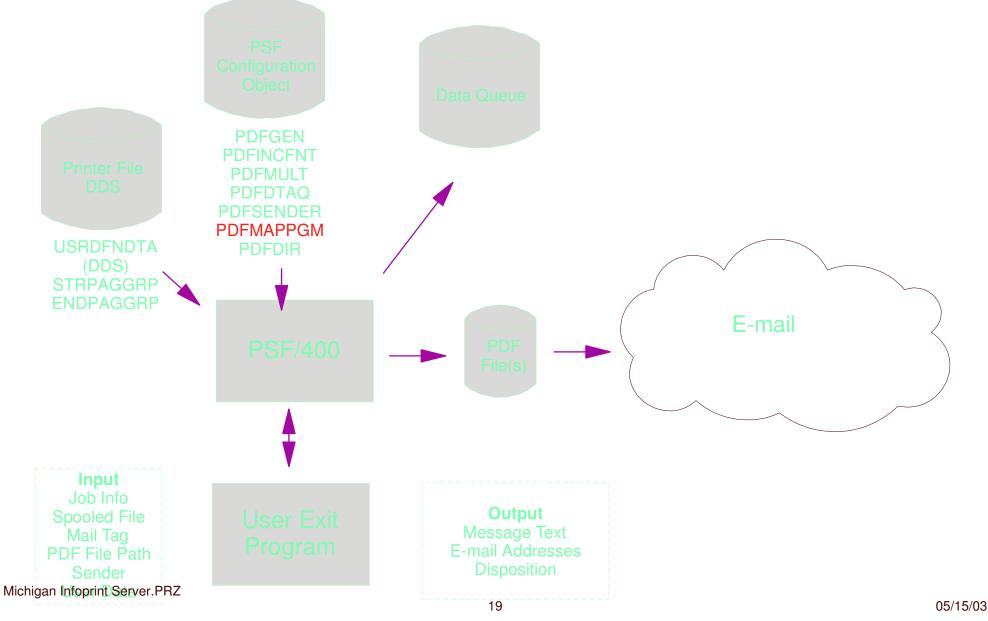
The output of e-business

Michigan Infoprint Server BBZ oled file is created.



#### E-mail with exit program

business





## Use exit program

- if information provided is not a valid e-mail address
  - i.e. convert "Dept842" to "wshaffer@us.ibm.com"
- build a 255 byte message (V5R1)
- imbed additional text or HTML files (V5R2)
- add additional attachments (V5R2)
- change subject line (V5R2)
- set Reply-to: CC: and BCC: addresses (V5R2)\*
- process files multiple times (V5R2)
- decide not to e-mail a file
- some error checking and logging

assign a meaningful name for IFS file

- make copy of PDF file to IFS
- change security of IFS file (Default is \*PUBLIC gets \*Exclude)
- Printing Systems

business

- The output of e-business" set CCSID (V5R2)
- Michigan Infoprint Server, PBZ Only available if using SMTP server.

## Sample e-mail received (V5R1)



🖻 New Memo	Reply	E Forward	🛞 Delete	C Folder	🕲 Copy into	nools 🤗	🔞 Change Document Expiration
6	MSHNIER@ PENN.BOU COM	BLDASL1.	Ta:	fira Shniet/Mark	ham/IBM@IBMC/	í.	
0	06/24/2001 ( Please resport MSHNIER			IS/400 softcopy	of EINVOICE	2	
	This documer 06/24/2003	nt expires on					
Hello Mi	ra Shnie	r, this is	your in	voice for	Los Arbole	s Del Mur	ndo . 000003.PDF 4

MSHNIER was the user on BLDASL1 who was the "SENDER"
Subject line info comes from PQT4133 in message file QPQMSGF.

you may "unofficially" modify the first 22 characters

Up to 255 characters of text message may be customized using mapping program.

 (default message is, "Mail was sent by OS/400 process. Please do not reply to this address." Also stored in PQT4133.)

Michigan Infoprint sa The swas the 3rd segment of a file processed as "multiple"

busines

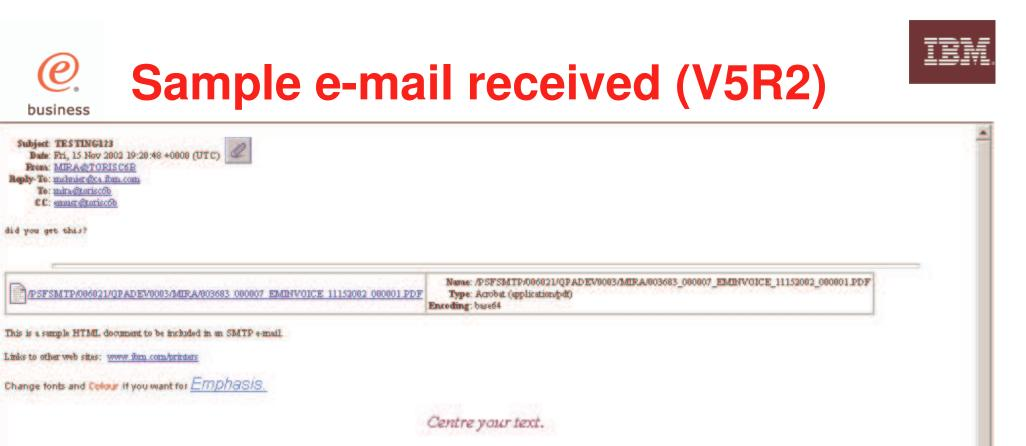




#### **V5R2 enhancements**

- Use any SMTP mail server (instead of SNDDST on V5R1)
- Greater flexibility in document content
  - imbed extra text or HTML file
  - add other attachments
  - customize subject line
- Greater flexibility in addressing
  - ReplyTo e-mail address
  - CC: and BCC: addresses
- Index records in spooled file become PDF bookmarks
- iSeries Access for Windows GUI interface to generate ad-hoc PDF and/or e-mail

Printing Systems



Order your Bulbs today and enjoy them next spring!

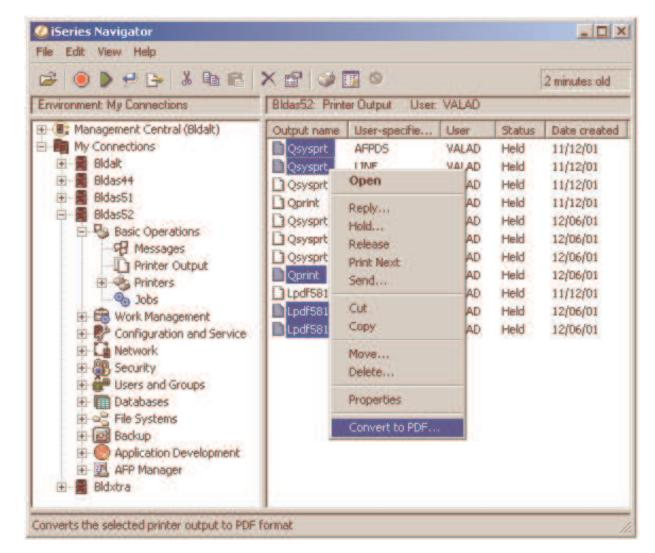
25% off with your next order over \$100.00.





### Ad-hoc PDF - iSeries Access V5R2

#### **New Operations Navigator options**



Printing Systems

The output of e-business





Convert Printer Output to PDF - Bldas52



- 🗆 X

#### Printer output to convert:

Name	Number	User	Job Name	Job Number
LPDF581	1	VALAD	OPRTJOB	008787
QPRINT	2	VALAD	OPRTJOB	008787
QSYSPRT	3	VALAD	OPRTJOB	008787
QSYSPRT	4	VALAD	OPRTJOB	008787
LPDF581	124	VALAD	OPRTJOB	008787

#### After conversion:

- Send as electronic mail
- C Save in Integrated File System

25

C Save to output queue

1:	valad@us.ibm.com

#### Use mapping program

Printer:	Fmvmail00	-
PSF Configuration:	Fmvmail00	
Library:	Valad	
Output queue:	Fmvmail00	Browse
Library:	Quarsys	

Printing Systems

The output of e-business





#### File size considerations

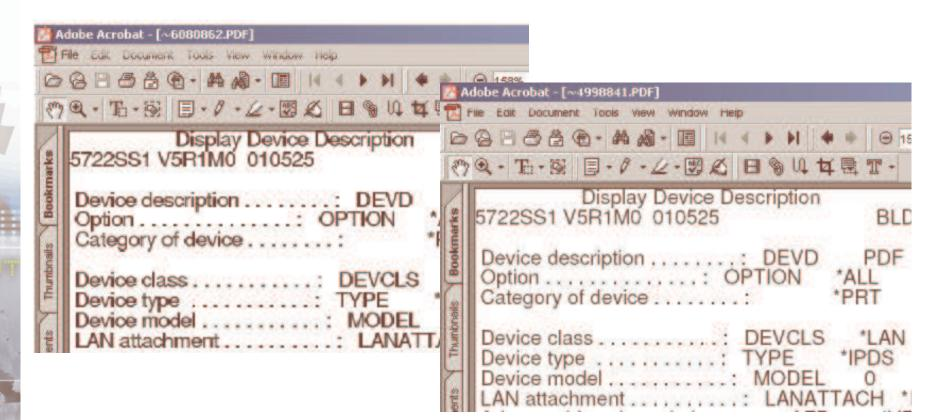
- By default PDF includes Adobe fonts
- Files may be large if many fonts used
- V5R1 Use PSFDFNOPT with PDFINCFNT(\*NO) in your PSFCFG (PTF si03186 required)
- V5R2 use PDFINCFNT(\*NO) parameter

File Description	no. of pages	size of PDF	After PTF
Short JOBLOG	2	58 KB	
Medium JOBLOG	19	94 KB	
Long JOBLOG	217	493 KB	
Single Invoice	1	752 KB	52 KB
Multiple Invoices	6	761 KB	59 KB

Printing Systems









Printing

Systems

The output

of e-business

- Note: The difference is only evident when viewing the pdf. Printing both versions produces the same quality Michigan Infoprint Server.PRZ
- iSeries Outline fonts produces Type-1 pdf fonts
- Use USEOUTLFNT(\*YES) on your PSECEG to force outline fonts to be used



#### **iSeries Access for Web** list of spooled files

busines

	rites Tools Help		and the second second		-			
🖛 Back + 🛶 + 🕑			PMedia 🎯 🛃	• • •				
inks 🎬 Address 🙆 http	://torisc6:2012/webacce	ss/iWASpool						
IBM. 7	iSeries A	Access fo	r Web					
	mira							
My Folder	Printer O	utput for	mira					
<u>My Home Page</u>								
Print								
Printer output Printers Internet printers	File Name	User Data	Creation Date/Time	Pages Per Copy	Copies	Status	Action	Preview
Printer shares Output queues	PM1024		8/20/02 2:46 PM	18	1	Ready	Hold Print Next Delete PDF	
Messages	PRTF1024	PRT1024	8/20/02 5:15 PM	1	1	Ready	Hold Print Next Delete PDF	
Jobs	PRTF1024		8/20/02 7:10 PM	4	1	Ready	Hold Print Next Delete PDF	GIF TIFF PCL AFP VI
5250	EMINVSCS	EMINVSCS	9/5/02 8:09 AM	6	1	Ready	Hold Print Next Delete PDF	
Database	QPDSPJOB		9/9/02 10:01 PM	7	1	Ready	Hold Print Next Delete PDF	GIF TIFF PCL AFP VI
Files Command	QSYSPRT		9/9/02 10:30 PM	1	1	Ready	Hold Print Next Delete PDF	GIF TIFF PCL AFP Vi
	PRZAVSPLFC45		9/9/02 10:44 PM	5	1	Reade	Hold Print Next Delete PDF	GIF TIFF PCL AFP Vie



#### **iSeries Access for WEB - view PDF**

business

Links » Addr	<ul> <li></li></ul>		Name=EMINVSCS8fileNumbe
s			
Bookmarks	400 CPU Parkway • Vegetation, NJ 55090 • Office: 555.45	99.2367 • Fax: 55	55.415.9794
1	W. A. C.	Investo	
humbn	SUPERSUN SEEDS.COM	Invoic	e
-	Sold To	Ship To	
ments	IMPROVED PRINTING CORP PERFORMANCE BOULEVARD	SAME	
S	PRINTERSVILLE CO 45789-2637		
tures	9	Sept 5	
Signe	Customer 100 Invoice 31300 Invoice 9/05/02	Payment 10/0	5/02
	Number:         100         Number:         31300         Date:         9/05/02           Ship Via:         BEST WAY         Shipped Date:         9/05/02         Terms:         NET 30	Date:	R PRINTER REP
	OTY UOM ITEM # DESCRIPTION	PRICE	EXTENSION
		200220	
	1 CT 00000300 HIGH ALTITUDE WATERMELON 1 PK 01100517 SPARTAN SEEDS	1.01 2.39	1.01
	9 PK 04569870 NORTHERN LITE BLUE SPRUCE 12 BX 11005004 BUSH GREEN SEEDS	858.32 2.50	7.724.88 30.00
4) 14 4	1 of 6 M 85x11 in D H H 1	2.50	
			Local ini



## Print enterprise output on IPDS printers - solution

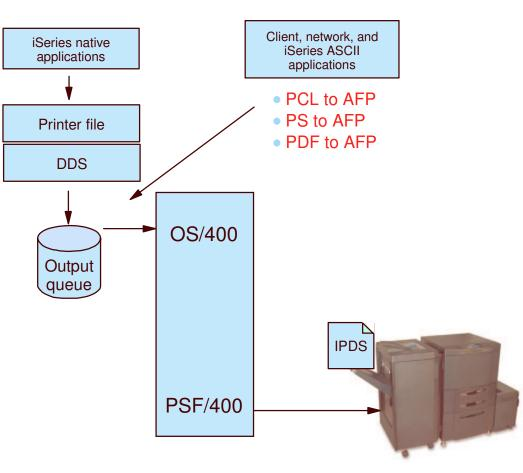
- 1. From a Windows workstation, a user submits the document for printing on an IPDS printer using a printer shared though NetServer
- 2. The document is put on the OS/400 spool and then directed to Transform Manager
- 3. Transform manager uses the PCL transform to transform the data to AFP
- 4. The transform sends the AFP data to PSF/400
- 5. PSF submits the data for printing





#### **Print Serving**

# Printing Systems The output of e-business





## Postscript, PCL, PDF to AFP

- Transforms are integrated into OS/400 architecture
- Provides generic iSeries print support for ERP applications
- Workstation access through LPD, NetServer
- IPP
- Adobe transform for PDF and Postscript to AFP
  - Level 3 full support
  - Developed jointly by IBM and Adobe
  - Equivalent transform on iSeries, xSeries, pSeries, and zSeries
- PCL transform to AFP
  - PCL 5e
- Runs in PASE environment

Printing Systems

business





### PCL/PS/PDF to AFP setup

- Transformations based on:
  - PCL vs. (PostScript/PDF)
  - edge-to-edge vs. 1/6" non-print border
- Transformation configuration file specifies how many of each combination: minimum & maximum
- Printer device description includes
  - AFP(\*YES)
  - IMGCFG(\*IMGCnn), where nn is based on print
  - density, edge-to-edge(y/n), image compression
- STRTFMMGR / ENDTRMMGR

Printing Systems



## Integrate web and network images into iSeries applications - solution

- The user sends the image file to the Windows-based JPEG transform to create an AFP image file.
- 2. Next, the user could use the AFP Manager component of Operations Navigator to create the page segment and store it in the iSeries. Alternatively, the user could use a network drive mapped to an iSeries to put the AFP output file in a shared folder, then use OS/400 commands to create it as a page segment on the iSeries.





#### **Image Transforms**

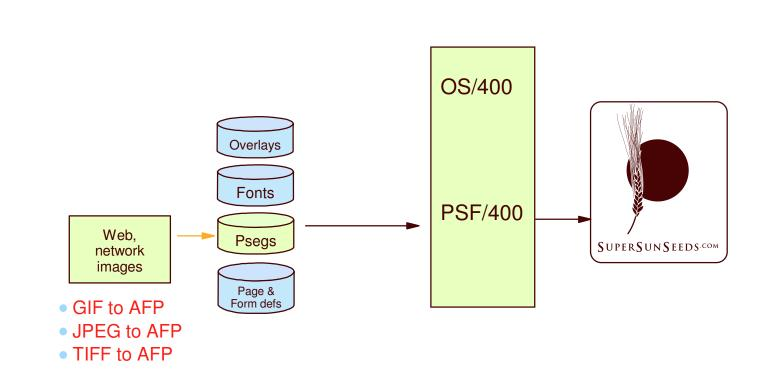
- Windows transforms for GIF, TIFF, and JPEG image files
  - Transform to iSeries image format (page segment)
  - Can be run dynamically via STRPCCMD (Start PC Command)



The output of e-business



### Architecture: Web image



Printing Systems

Ø

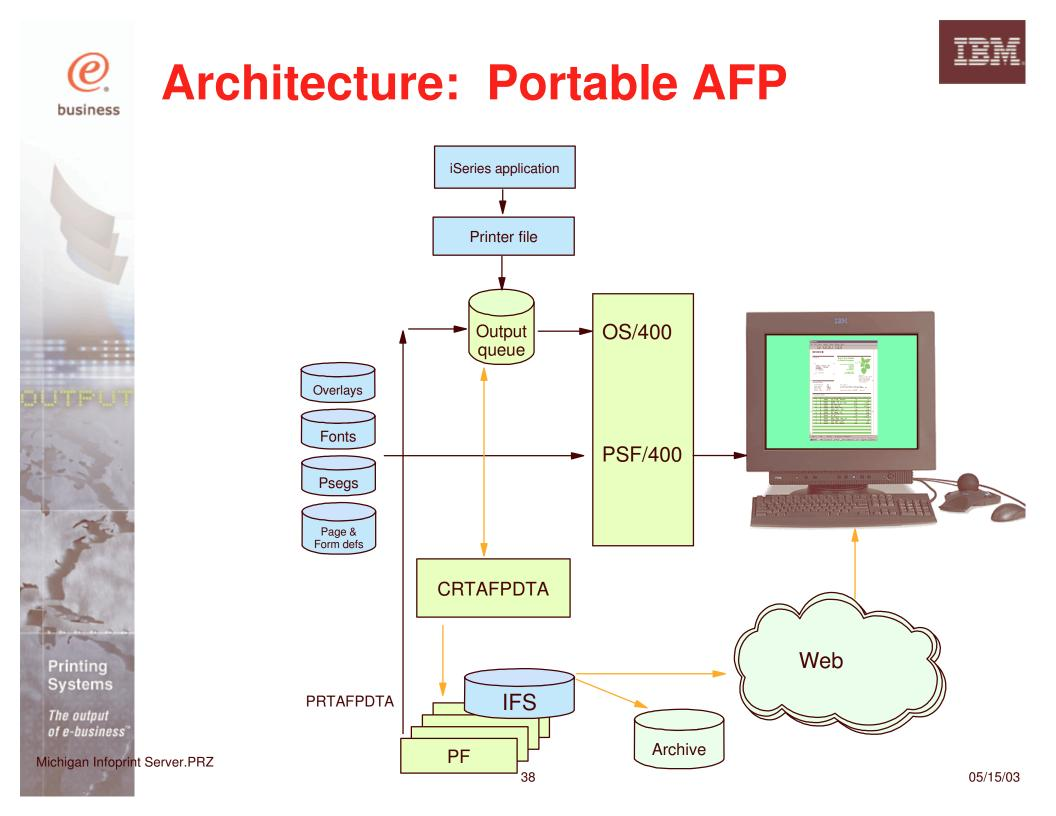
business

The output of e-business



# Indexed data for fast navigation - solution

- An application creates the data and puts it on the OS/400 spool.
- 2. The CRTAFPDTA command generates the document as an AFP stream file, puts the indexing information in an index object stream file, gathers all of the needed resources into a resource stream file, then concatenates them into a merged stream file.
- 3. Users can now view the indexed file on their workstation, send the file for use on another system, or archive the file.

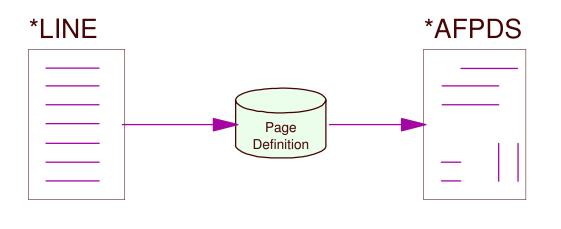




## e. business

# **CRTAFPDTA and CVTLINDTA similarities**

- Convert \*LINE data to \*AFPDS (MO:DCA)
  - Use with AFP Viewer
  - Print to non-IPDS printers using HPT
  - Processes the "rules" from Page Definition to create resolved output



Printing Systems

The output of e-business

Michigan Infoprint Server.PRZ



## **CRTAFPDTA vs. CVTLINDTA** differences

busines

CRTAFPDTA	CVTLINDTA
Command with many parameters	Printer file parameter (*YES/*NO)
Input is existing *LINE Spooled file	Input comes directly from application program
Output is Stream file in AFPDS format	Output is *AFPDS spooled file
Part of Infoprint Server Licensed Pgm. (\$)	Free with OS/400
Allows for Indexing and	No indexing or resource
Resource capture	capture
Portable AFP - print or view	Print only from same iSeries
chigan Infoprint Server.PRZ	(PSF or HPT). View with CA Express Ops Nav.



# What else would you use if for?

- Create an index document
  - AFP Viewer quick access to selected pages
  - PDF generation index to segment large file and add addressing information for e-mail or generate PDF bookmarks
  - Archive & Retrieve selected groups of pages
- Create a resource group
  - Portable AFP
    - Other iSeries or other platforms
  - Fidelity forever for Archive / Retrieve
    - even if external resources change over time
  - When sending print to an outsourcer
  - AFP Viewer on Web

 Concatenate the AFP, Index and Resource file into one Merged file

Michigan Infoprint Server.PRZ

Printing Systems

The output

of e-business

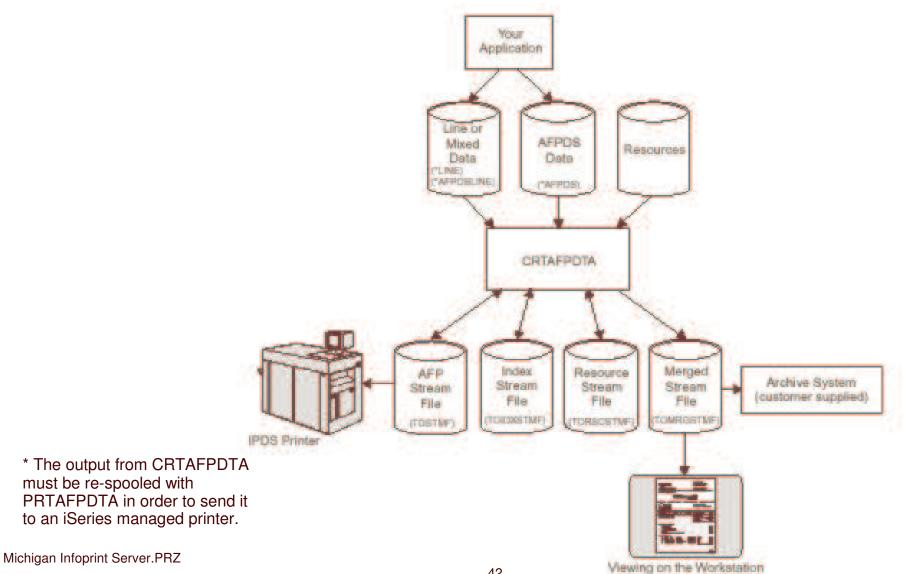
busines

05/15/03



## **Overview of CRTAFPDTA**

business





## **Scenarios and Server Components**

Application	Infoprint Server Component			
Publish iSeries-AS/400 output	PDF transform (alternative is Create AFP Data - CRTAFPDTA)			
Electronic report distribution	PDF transform, integrated e-mail			
Print directly to PDF printers	PDF transform (output to queue)			
Electronic burst and bind	PDF transform, segmentation support			
ERP print driver	Postscript, PDF, and PCL transforms			
iSeries as an enterprise print server	Postscript, PDF, and PCL transforms			
Electronic output distribution	CRTAFPDTA, AFP to AFP+, AFP browser plug-in			
Print line data to PCL printers, view line data formatted output	CRTAFPDTA OS/400			
Index AFP for navigation	CRTAFPDTA			
Integrate web/network image into iSeries applications	Image transforms			



## **iSeries Transforms**

	SCS	LINE	AFP	PCL	PS	PDF	Web AFP
SCS	-	Y	Y	HPT	-	IPS	IPS
LINE	Y	-	OS400 V5R1	HPT V5R1	-	IPS	IPS
AFP	-	-	-	НРТ	-	IPS	IPS
PCL	-	-	IPS	-	API	-	-
PS	-	-	IPS	-	API	-	-
PDF	-	-	IPS	-	API	-	-
Web AFP	-	-	-	-	-	IPS	-

• Image: TIFF, GIF, JPEG to AFPDS image (IPS)

- SAP to AFP (PrintSuite)
- JDE AFP (OneWorld Xe)

Michigan Infoprint Server.PRZ

## What's New

- PCL to AFP
- PS to AFP
- PDF to AFP
- IPDS to PDF
- AFP to AFP Plus
- Line Data to AFP
- GIFF to AFP\*
- JPEG to AFP\*
- TIFF to AFP\*

\* Invoked from Windows

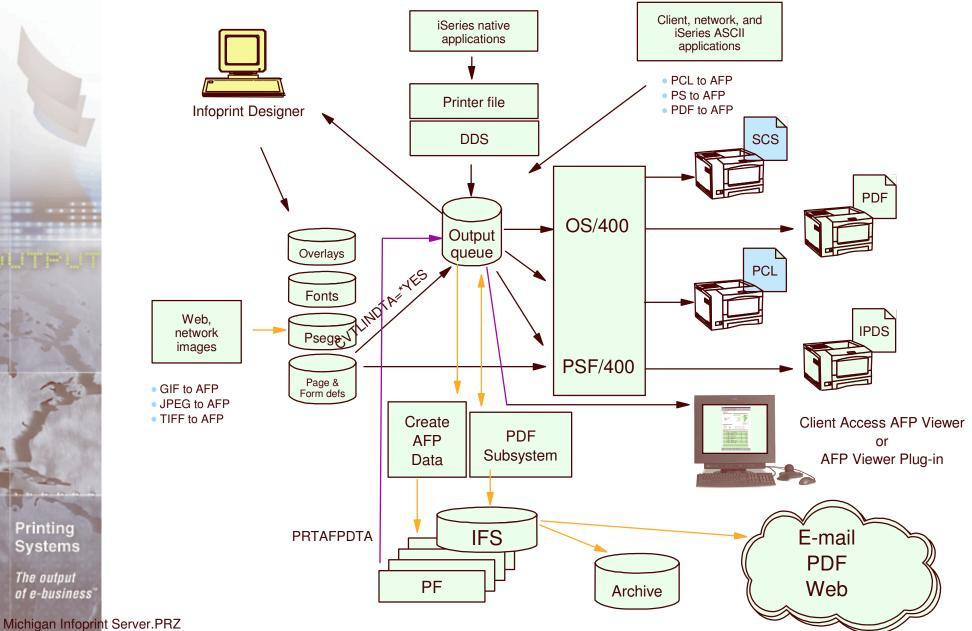


# **Infoprint Server Architecture**

business

Printing

The output



05/15/03



## **Infoprint Server: Summary**

- Powerful tools to enable "e-output"
- Deliver electronic output to desired destination in the desired format













## **iSeries Print Version 5**

Infoprint Server for iSeries

e-business enablement of output, client and network transforms, ERP ASCII data stream support, digital output distribution, integrated e-mail of output, PDF, web-ready AFP

### Integrated Applications

Client Access, Facsimile Support, ImagePlus, OnDemand, Content Manager Common Server, AFP plug-in, plus third party tools

**Output Enablers** 

Advanced Print Utility (APU), Page Printer Formatting Aid (PPFA), AFP Toolbox, AFP Utilities, plus third party tools

#### **Infoprint Designer for iSeries**

Integrated document composition including image, overlay, and full application layout

### **Print Services Facility for OS/400**

AFP Systems Management, IPDS Printer Driver, Integrated e-mail of iSeries output

#### **OS/400**

SCS, AFP, Transforms, TCP/IP, Client Access, DDS, Printer File, Finishing, Color, Network Print Server, Virtual Print, Host Print Transform, SNMP, National Language, DBCS, IPP Server, Java XML, Java AFP, Unicode, Page Definition to AFP





- IBM Printing Systems www.printers.ibm.com/iseries
- AS/400 www.iSeries.ibm.com
- AS/400 Service and Knowledge Base- www.as400service.ibm.com
- Online books www.as400bks.rochester.ibm.com
- Redbooks www.redbooks.ibm.com
- AS/400 Guide to AFP and PSF (S544-5319)
- IBM AS/400 Printing II (GG24-3704)
- IBM AS/400 Printing III (GG24-4028)
- IBM AS/400 Printing IV (GG24-4389)
- IBM AS/400 Printing V (SG24-2160)
- IBM AS/400 Printing VI (SG24-6250)
- AS/400 System API Reference (SC41-5801)
- AS/400 Printer Device Programming (SC41-5713)
- AS/400 Workstation Customization Programming (SC41-3605)
- Infoprint Server Planning (G544-5774), User's Guide (G544-5775)
- Infoprint Designer Getting Started (G544-5773)

Michigan Infoprint Server.PRZ

Printing

Systems

The output

of e-business

business